ELAN INDOOR STRAIGHT



TECHNICAL SPECIFICATIONS

Seat Pad Size: 17.5" wide x 15" deep (445 mm wide x 381 mm deep)

Width Between Arms: 20" (508 mm)

Footrest Size:

10.5" long x 11" wide

(267 mm long x 279 mm wide)



Stay in the home you love.

Bruno's most popular stairlift, the Elan, can help restore full access to your home. Designed for straight indoor staircases, the Elan offers a mix of high-quality standard functionality, unsurpassed reliability, and ease-of-use design.

With Made-in-the-USA dependability, Bruno helps you stay in your home with comfort and ease.

Learn more about Bruno's best-selling stairlift, the Elan, at www.bruno.com.





ELAN | SRE 3000





Compact, flip-up design for plenty of open space on stairway.



Two wireless call/sends allow remote control access.





Offset swivel seat makes getting on/off easy.

ELAN FEATURES

- Weight capacity: 300 lb (136 kg)
- Padded, generous-size seat with multiple height adjustments
- Armrest rocker switch for easy operation
- Anodized rail with covered gear rack gives a sleek appearance
- Vertical rail design enables tight installation to within 5" (127 mm) of wall
- Flip up arms, seat, and footrest create plenty of extra space on steps
- Continuous charge strips along rail repower unit wherever it stops
- Two wireless call/sends allow unit to be controlled remotely
- Two 12v batteries ensure dependable performance even in a power outage
- Soft start/stop gives a smooth ride from start to finish
- Obstruction safety sensors, seat belt ensure safety
- · Onboard audio diagnostics for easy service
- Gold warranty: five year major components; two year parts



ELAN OPTIONS





Power or manual folding rail for narrow hallway or when doorway is at the bottom of stairs. Manual operation or push button automatic.



Power swivel seat for effortless exit. Armrest switch control or wireless call/send



Power folding footrest automatically flips up/down when seat is raised/lowered. Arm switch control optional.



About Bruno

Bruno Independent Living Aids has helped improve the lives of people with limited mobility for over 30 years. Engineered and manufactured in the USA, Bruno stairlifts and vertical platform lifts help people better access homes, public buildings and businesses, and Bruno's full line of scooter/powerchair lifts help people easily transport their mobility devices. In addition, Bruno's Valet Signature Seating is the world leader in revolutionary turning automotive seats to assist people in getting in and out of their vehicles more easily. A family-owned business, Bruno takes pride in their unwavering focus on quality and safety and their position as industry innovation leader.

Proudly made in the U.S.A.












Bruno Independent Living Aids, Inc. 1780 Executive Drive, Oconomowoc, WI 53066 www.bruno.com





TECHNICAL SPECIFICATIONS

Standard Seat Size: 17.5" wide x 15" deep (445 mm wide x 381 mm deep)

Larger Seat Option: 21.5" wide x 16" deep (546 mm wide x 406 mm deep)

Standard Footrest Size: 10"long x 9" wide (254 mm long x 229 mm wide)

Larger Footrest Option: 12" long x 11" wide (305 mm long x 279 mm wide)



Restore peace-of-mind and access in your home.

When you want the highest quality stairlift combined with a stylized appearance, you want the Bruno Elite. The Elite offers worry-free access to all levels of your home. And the Elite's stylized design blends with your home's environment. Consider custom upholstering the chair in your own fabric.

Let Bruno's Elite safely connect you to all levels of your home again.

- Made-in-the-USA quality
- Easy, reliable operation
- Smooth, quiet ride

Learn more at www.bruno.com.





ELITE INDOOR STRAIGHT | SRE 2010





Close installation to wall.



ELITE OPTIONS

Standard tan vinyl with five optional upholstery selections. Or, supply your own fabric and Bruno will custom upholster the chair for you.






Offset swivel seat makes it easy to get on/off.

ELITE FEATURES

- Weight capacity: 400 lb (181 kg)
- Plush, generous-size seat with multiple height adjustments
- Adjustable width armrests to 21.75" (552 mm) between arms
- Anodized rail with covered gear rack gives a sleek appearance
- Flip up arms, seat, and footrest create plenty of extra space on steps
- Adjustable footrest for maximum comfort
- Vertical rail design enables tight installation to within 6" (152mm) of wall
- Onboard audio/visual diagnostics for easy service
- Continuous charge strips along rail repower unit wherever it stops
- Two wireless call/sends allow unit to be controlled remotely
- Two 12v batteries ensure dependable performance even in a power outage
- Soft start/stop gives a smooth ride from start to finish
- Gold warranty: five-year major components; two-year parts





Power folding footrest automatically flips up/down when seat is raised/lowered.



Power or manual folding rails for narrow hallway or when doorway is at the bottom of stairs. Manual operation or push button automatic.



Power swivel seat for effortless exit. Controlled on chair arm or wireless call/send.



Larger seat and footrest for increased comfort.



About Bruno

Bruno Independent Living Aids has helped improve the lives of people with limited mobility for over 30 years. Engineered and manufactured in the USA, Bruno stairlifts and vertical platform lifts help people better access homes, public buildings and businesses, and Bruno's full line of scooter/powerchair lifts help people easily transport their mobility devices. In addition, Bruno's Valet Signature Seating is the world leader in revolutionary turning automotive seats to assist people in getting in and out of their vehicles more easily. A family-owned business, Bruno takes pride in their unwavering focus on quality and safety and their position as industry innovation leader.

Proudly made in the USA












Bruno Independent Living Aids, Inc. 1780 Executive Drive, Oconomowoc, WI 53066 www.bruno.com

ELITE OUTDOOR STRAIGHT



TECHNICAL SPECIFICATIONS

Seat Pad Size: 17.5" wide x 15" deep (445 mm wide x 381 mm deep)

Armrest: adjustable to 21.75" (552 mm) between arms

Footrest Size: 10" long x 9" wide (254 mm long x 229 mm wide)



Specifically designed to withstand harsh environments, Bruno's Outdoor Elite stairlift gives you the ability to enjoy the outside of your home safely. Whether you need help getting up porch stairs or down steps to the pier, the Outdoor Elite reliably takes you there with a smooth,safe ride.

- Weight capacity: 400 lb (181 kg)
- Performance tested for 0° F to 125° F (-18° C to 52° C)
- Durable outdoor paint protects all steel surfaces
- Anodized aluminum rail with covered gear rack
- Marine-grade vinyl padded seat and armrest
- Weather-resistant cover travels with chair and protects the unit from the elements when stairlift not in use
- Flip up arms, seat, and footrest create plenty of extra space on steps
- Obstruction safety sensors, seat belt ensure safety
- Reliable performance even in a power outage
- Generous size seat with multiple height adjustments
- Offset swivel seat makes getting on/off safe and easy
- Onboard audio/visual diagnostics for easy service
- Tight rail installation: installs to within 7" (178 mm) of the wall
- Extended rail lengths available
- Gold warranty: five year major components; two year parts

See reverse side for additional features. Learn more at www.bruno.com





ELITE OUTDOOR STRAIGHT FEATURES





Footrest/carriage safety sensors stop the unit when obstruction encountered.



Offset swivel seat makes getting on/off easy.



Flip up arms, seat and footrest create plenty of extra space on steps.



Weather-resistant cover provides durable protection.



Two wireless call/send controls.



Bruno Independent Living Aids, Inc. 1780 Executive Drive, Oconomowoc, WI 53066 www.bruno.com